

WWW.GREENER-SAFER.COM / 888-963-6178



# Whole House System

**INSTALLATION INSTRUCTIONS** 



#### **Premium Whole House Filtration System**

Campbell Ultrafiltration must be installed on the main water line inside of the house, as the system is to be supplied only with cold water. For best performance, the filtration system should not be exposed to temperatures below 39° F or above 113° F. The system and installation shall comply with applicable state and local regulations.

## Whole House System

#### **IMPORTANT**

The Campbell Ultrafiltration Whole House Filtration System should be installed by a licensed and bonded professional.

In order to maintain the highest quality filtered water throughout the home, please refer to the PDS (Performance Date Sheet) for rated service flow, rated capacity, maximum working pressure, and filter replacement frequency.

The Ultrafiltration Whole House System conforms to NSF/ANSI 42 and 53 for the specific performance claims as verified and substantiated by test data. The system is also certified to NSF/ANSI 61 and 372.

The chamber labels provide the part number and contact information for re-ordering.





#### **ULTRAFILTRATION 6 SYSTEM**





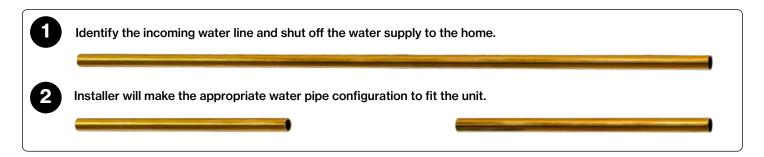
#### **SYSTEM COMPONENTS:**

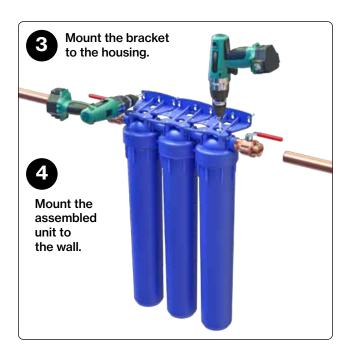
- 1 ULTRAFILTRATION & WHOLE HOUSE SYSTEM CONSISTS OF A HOUSING A CARTRIDGE CASINGS (B) AND VALVES (C)
- 2 MOUNTING BRACKET
- MOUNTING BRACKET SCREWS (12)
- 4 WALL MOUNTING SCREWS (9)
- 5 PARTICULATE FILTER & SCALE REDUCTION
- 6 MICRONGUARD™ FILTER 6A MicronGuard™ Patches, DO NOT REMOVE!
- 7 PFAS/FOREVER CHEMICALS & CHLORIDE REDUCTION FILTER
- **8** O-RINGS (3)
- **9** CARTRIDGE CASING WRENCH
- **10** O-RING LUBRICANT






#### Mounting the System at the Water Main









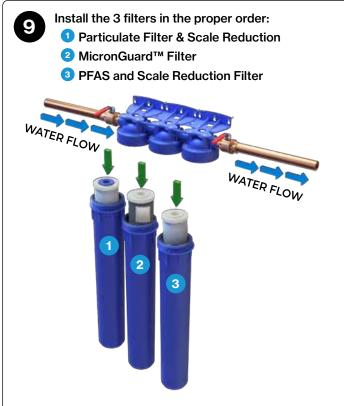




#### **Installing the O-Rings and the Filters**















#### **Opening the Water Valves**









### **ONE LAST STEP!**

After turning off the bypass valve and turning on the inlet and outlet valves, turn on the faucet farthest from the system and let it run for:




Congratulations!
Your home now has safe, clean water right from the tap.





#### PREMIUM WHOLE HOUSE FILTRATION SYSTEM



Replacement Filter Information		
Whole House Unit Model	#CT101-02	#CT202-02
Filter #1 Replacement P/N	#2510Camp	#2520Camp
Filter #2 Replacement P/N	#2510Blo	#2520Blo
Filter #3 Replacement P/N	#2510CC	#2520CC



Manufactured By: Campbell Manufacturing LLC 127 E. Spring St Bechtelsville, PA 19505 0224

BakerWaterSystems.com



ULTFILTER10PLUS and ULTFILTER20PLUS are certified by IAPMO R&T against NSF/ANSI 42, 53, 61 and 372 for Particulate Class I, Chlorine Taste and Odor, Total PFAS reduction and Lead Free Requirement.

Manufacturers Warranty Information: CampbellUltrafiltration.com/warranty

